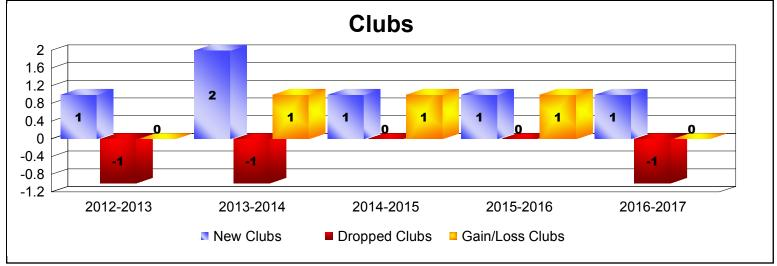
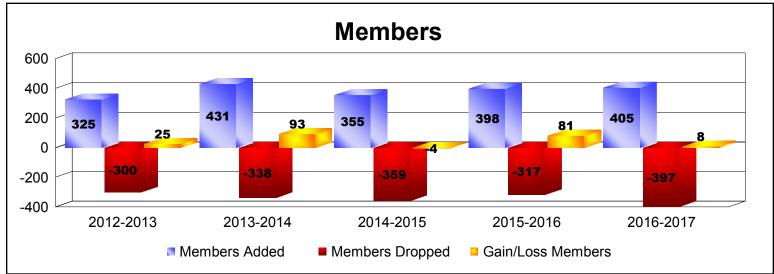
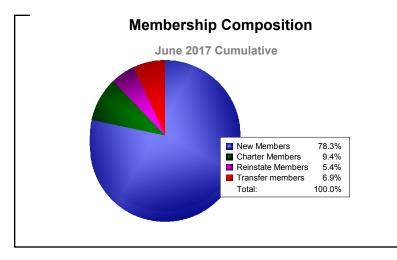
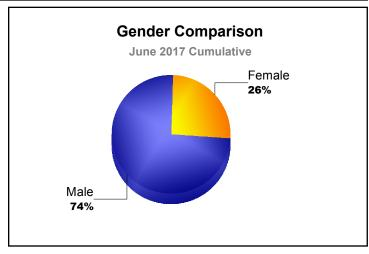
District 300D2 As of June 2017 Cumulative

Year	New Clubs	Dropped Clubs	Gain/ Loss Clubs	New Members	Charter Members	Reinstate Members	Transfer Members	Total Member Added	Total Members Dropped	Gain/ Loss Members
2012-2013	1	-1	0	255	38	19	13	325	-300	25
2013-2014	2	-1	1	307	64	35	25	431	-338	93
2014-2015	1	0	1	273	38	36	8	355	-359	-4
2015-2016	1	0	1	320	41	24	13	398	-317	81
2016-2017	1	-1	0	317	38	22	28	405	-397	8
Average	1	-1	1	294	44	27	17	383	-342	41









MBR0065 Page 1 of 1 7/21/2017 12:50:05PM